

Type MPM & MPBM



For many years these isolators have provided highly effective control of vibration, structure-borne noise and shock under most stringent and rigorous conditions experienced on marine and other mobile installations.

They have also been applied very successfully to a wide range of • machinery employed in industrial and office buildings. Both of the • two MPM sizes of isolator designed and manufactured by us are available in pedestal or bracket form for conventional or side mounting.

Different rubber stiffnesses are available for each isolator type and size and this facilitates selection of the isolators with the best characteristics for a particular application.

Design Features

SG iron castings to BS EN 1563 EN-GJS-400/15.

Marine & Offshore Solutions

- Resilient elements are first grade natural rubber to metal bonded units.
- By loading the rubber elements in combined shear and compression a good balance between high load capacity and static deflection has been achieved.
- Rubber elements are contained and protected within top and base metals. The shape of the top and the rubber elements are designed to increase stiffness and control movement under overload conditions.
- Rebound washers are incorporated to control movement due to ship or vehicle motion.
- High lateral to vertical stiffness ratio of rubber element assists in the control of motion and in many instances obviates the need for additional external side and end restraints.

Typical Applications

- Marine Propulsion Engines.
- Diesel Generating Sets.
- Pumps and Compressors.
- Control Cabinets.

.



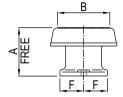


Excellence in Anti Vibration Technology Since 1914 www.christiegrey.com

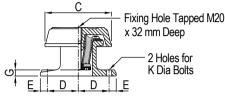


REFERENCE			DIMENSIONS (mm)														
		А	В	С	D	E	F	G	Н	J	К	L	М	Ν	Р	MAX (kg)	
SIZE 2 SIZE 1	MPM	127	140	178	82.5	19	63.5	16	-	-	12	-	-	-	-	9.0	
	MPBM	193.5	178	89	82.5	19	63.5	16	268	128	12	89	114.5	19.5	12	12.5	
	MPM	168.5	152	172	92	22	63.5	20	-	-	16	-	-	-	-	14.5	
	MPBM	251	168	82.5	92	22	63.5	20	266	152.5	16	114.5	114.5	19	10	20.5	

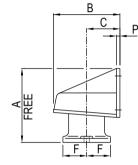
TYPE MPM & MPBM ISOLATORS

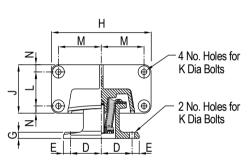


MPM SIZE 1



MPBM SIZE 1

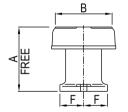


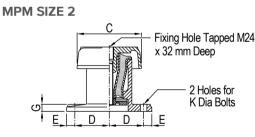


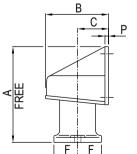
VERTICAL HORIZONTAL MAXIMUM LABEL DYNAMIC DYNAMIC REFERENCE LOAD COLOUR STIFFNESS STIFFNESS (kg) (kN/m) (kN/m) YELLOW 350 594 2376 BLUE 562 975 3680 MP(B)M GREEN 660 1212 4848 SIŻE 1 RED 725 1562 6250 BLACK 1000 2303 8748 YELLOW 635 1067 4477 BLUE 900 1587 6670 MP(B)M SIZE 2 GREEN 1060 2160 9072 RED 1440 2750 11562 BLACK 1590 3820 16065

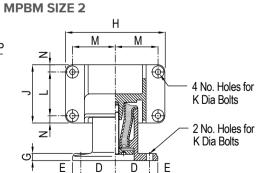
Important Notes

- All variants available to special order on extended delivery.
- Stiffness is linear over the working load range.
- Dynamic Stiffness may vary with frequency. Values stated are reliable for calculation of low frequency characteristics below 100 Hz.









For full instructions please refer to our datasheets DS010

For more detailed information and technical assistance please contact our Technical Department.

In the interests of continual development, the Company reserve the right to make modifications to these details without notice.



Christie & Grey Ltd Morley Road, Tonbridge, Kent TN9 1RA, England

T: +44 (0)1732 371100 E: sales@christiegrey.com W: www.christiegrey.com

